

REPAIR PARTS MANUAL MODEL NO. WZ12542A Lawn Tractor



176267 03.14.01 RH PRINTED IN U.S.A.

HOW TO USE THIS MANUAL

This manual is designed to provide the customer with a means to identify the parts on his/her tractor when ordering repair parts. The illustrations may or may not represent the actual assemblies; therefore, it is not recommended to use this manual as a guide to assemble or disassemble the tractor. Some hardware and parts are drawn larger in order to more readily identify them.

Each tractor has its own model number.

The model number for your tractor can be found on the fender under the seat.

When ordering parts, always give the following information:

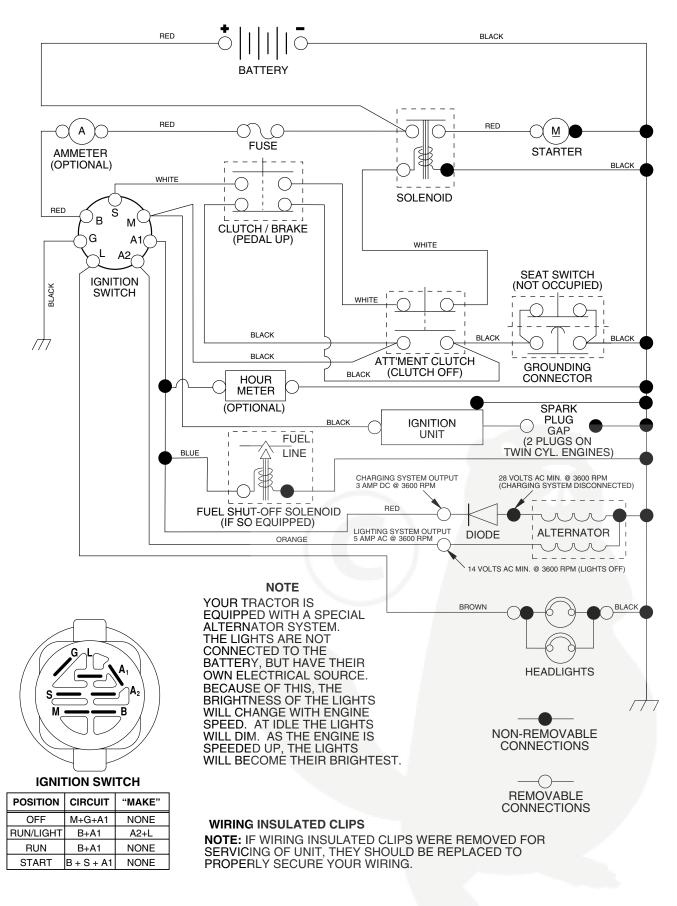
- Product "Tractor"
- Model Number "WZ12542A"
- Part Number
- Part Description

TABLE OF CONTENTS

SCHEMATIC	
ELECTRICAL	
CHASSIS	
DRIVE	
STEERING WHEEL	
ENGINE	
SEAT	
DECALS	
MOWER LIFT LEVER	
MOWER DECK	
WARRANTY	

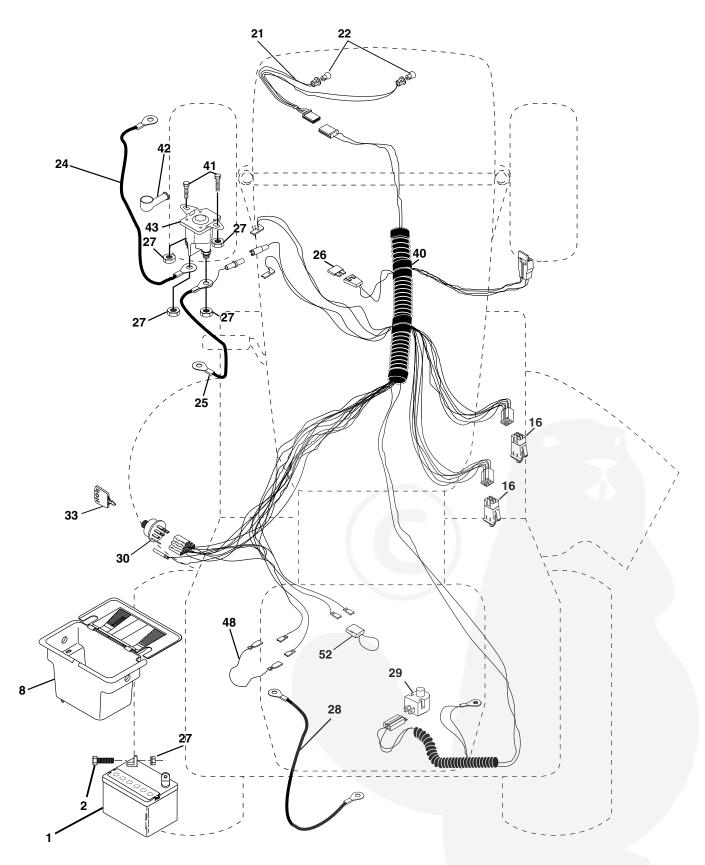
TRACTOR - - MODEL NUMBER WZ12542A

SCHEMATIC



TRACTOR - - MODEL NUMBER WZ12542A

ELECTRICAL



TRACTOR - - MODEL NUMBER WZ12542A

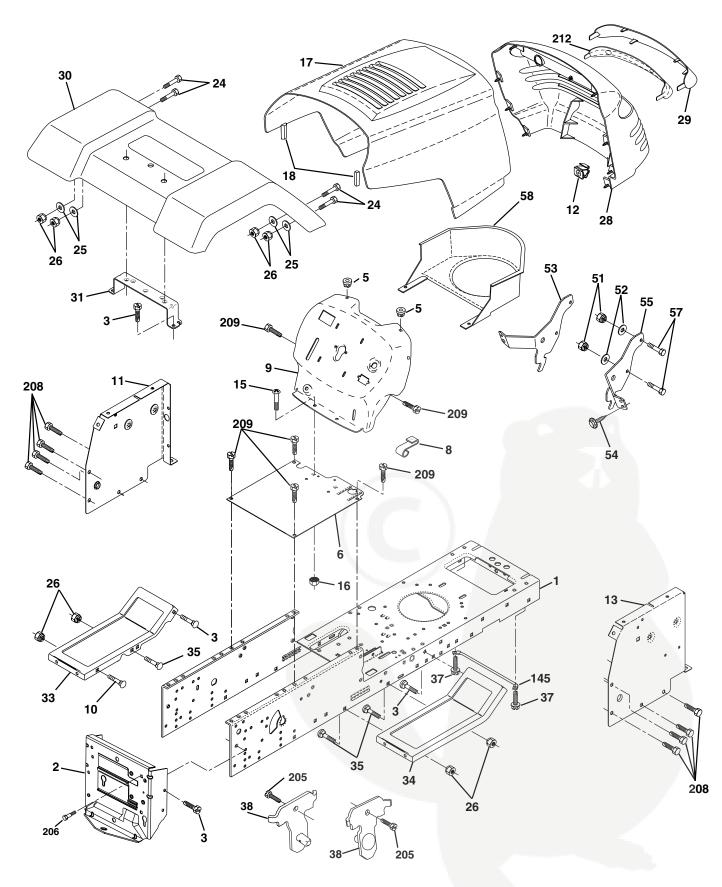
ELECTRICAL

KEY		
NO.	NO.	DESCRIPTION
1 2	144925 74760412	Battery 12 Volt 25 Amp Bolt Hex Hd 1/4-20unc X 3/4
8	156417	Case Battery
16	153664	Switch Interlock Push-In
21	166181	Harness Asm Light W/4152J
22		Bulb Light #1156
24		Cable Battery 6 Ga 11"red
25		Cable Battery 6 Ga red W/ 16" Wire
26		Fuse 20 AMP
27		Nut Keps Hex 1/4-20 UNC
28	4207J	Cable Ground 6 Ga 12" black
29		Switch Plunger Nc Gray
30	175566	Switch, Ignition
33	140401	Key Ign
40	178437	HarnessIgn
41	71110408	Bolt Blk Fin Hex 1/4-20 x 1/2
42	131563	Cover Terminal Red
43	178861	Solenoid
48	140844	Adapter Ammeter Rectangular
52	141940	Protection Wire Loop

NOTE: All component dimensions give in U.S. inches 1 inch = 25.4 mm.

TRACTOR - - MODEL NUMBER WZ12542A

CHASSIS AND ENCLOSURES



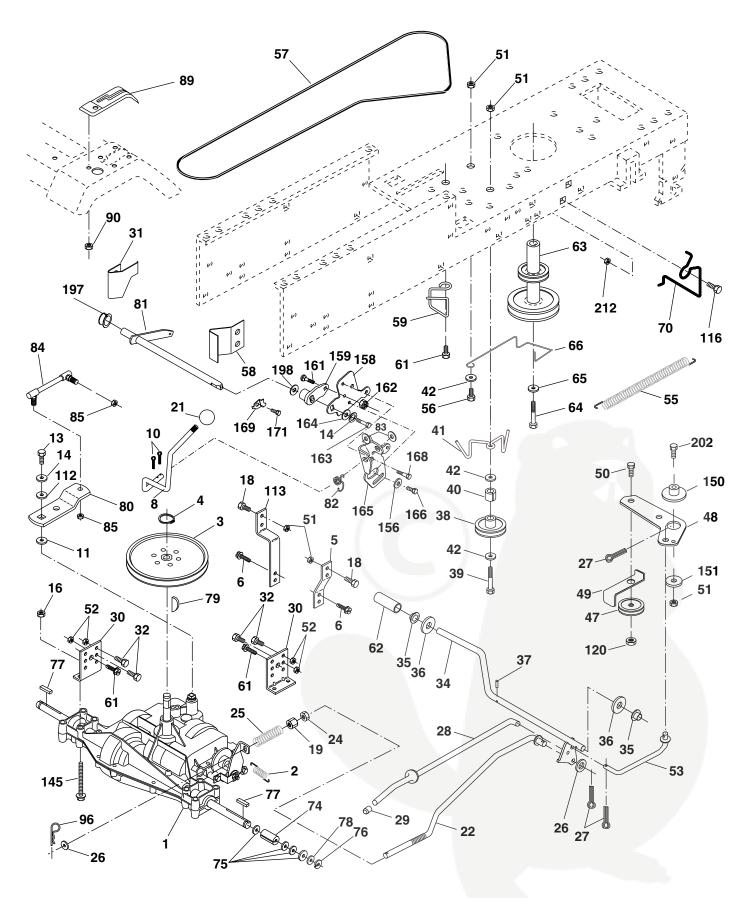
TRACTOR - - MODEL NUMBER WZ12542A

CHASSIS AND ENCLOSURES

Key No.	PART NO.	DESCRIPTION
1 2 3 5 6 8 9 10 11 2 3 5 6 8 9 10 11 2 3 5 6 8 9 10 11 2 3 5 6 8 9 10 11 2 3 5 6 8 9 10 11 12 13 5 6 8 9 10 11 12 13 5 6 8 9 10 11 12 13 5 6 8 9 10 11 12 13 15 6 8 9 10 11 12 13 15 16 17 10 10 10 10 10 10 10 10 10 10 10 10 10	169831 176554 17060612 155272 155923 155138 168347X011 72140608 155927 145660 172107X010 74180512 73510500 159639X505 126938X 74780616 19131312 73800600 140434 140273X599 169467X505 136619	Chassis Drawbar Screw 3/8-16 x 3/4 Bumper Hood/Dash Saddle Clip, Retainer Slide-On Dash Bolt, Carriage 3/8-16 x 1 Dashboard, panel LH Clip Tinnerman Grille P/L Dashboard, panel RH Machine screw 5/16-18 unc x 3/4 Nut, Keps 5/16-18 Unc Hood Pnt Stl P/L w/Trim 505 Bumper Hood Bolt, Hex Head, Fin. 3/8-16 x 1 Grade 5 Washer 13/32 x 13/16 x12 Gauge Nut Lock Hex w/Ins. 3/8-16 Unc Grille/Lens Asm. Lens Fender Fender
33 34 35 37 38 51 52 53 54 55 57 58 145 206 208 209 212	105476X505 105475X505 72110606 17490508 175710 73800400 19091416 144697 161464 144696 74780412 150127 156524 17490608 170165 17670608 1700612 156229 5479J	Footrest, LH Footrest, RH Bolt 3/8-16 X 3/4 Screw Thdrol 5/16-18 x 1/2 Bracket Asm. Pivot Mower Rear Nut Lock, w/Insert 14/20 UNC Washer 9/32 x 7/8 x 16 Ga. Bracket Grille Screw Hex WsHd 8-18 x 7/8 Bracket Grille RH Bolt FinHex 1/4-20 UNC x .75 Duct Air Engine P/L LT Rod Pivot Chassis/Hood Screw Thdrol 3/8-16 x 1/2 Bolt Shoulder 5/16-18 TT Screw Thdrol 3/8-16 x 1/2 Screw Hexwsh Thdr 3/8-16 x 3/4 Insert Lens Reflect Button Plug

TRACTOR - - MODEL NUMBER WZ12542A

DRIVE



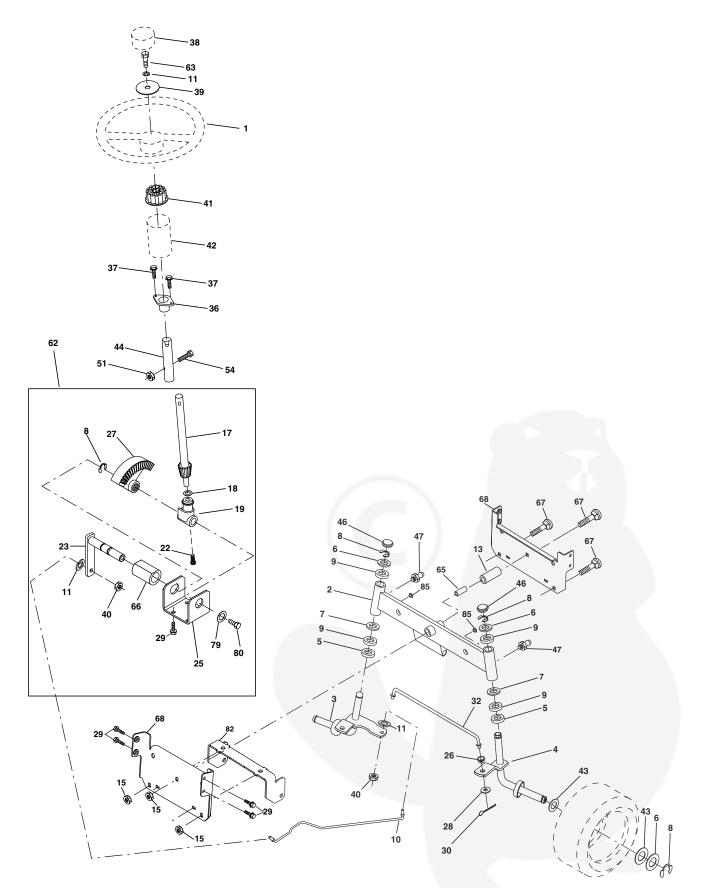
TRACTOR - - MODEL NUMBER WZ12542A

DRIVE

KEY NO.	part No.	DESCRIPTION	KEY NO.	part No.	DESCRIPTION
		DESCRIPTION Transaxle Peerless, Model Number 205-544C (Order parts from transaxle manufacturer) Spring, Brake Return Pulley, Transaxle Ring, Retainer Strap, Torque Screw 5/16-18 x 3/4 Rod, Shifter Pin, Cotter 1/8 x 1 Washer, Shift Plate Bolt 1/4-28 UNF Gr. 8 w/Patch Washer Lock Nut Lock Hx w/Ins 5/16-18 Unc Bolt, Fin Hex 3/8-16 Unc x 1 Gr. 5 Locknut 3/8-16 Knob Rod, Brake Nut, Hex Jam 3/8-16 Spring, Rod, Brake Washer 13/32 x 13/16 x 16 Gauge Pin, Cotter 1/8 x 3/4 Rod, Brake, Park Cap, Plunger Bracket, Transaxle Keeper, Belt, Transaxle, L.H. Bolt Hex Hd 5/16-18 UNC x 3/4 Shaft, Foot Pedal Bearing Nylon Washer 21/32 x 1 x 16 Gauge Pin,Roll 3/16 x 1 Idler, Flat Bolt, Fin Hex 3/8-16 x 2-3/4 Spacer Keeper, Belt Washer 13/32 x 13/16 x 12 Gauge Pulley, Idler Bellcrank Clutch Grnd Drv Stl Retainer, Belt Bolt, Hex 3/8-16 x 1-1/2 Nut, Crownlock 3/8-16 Nut, Crownlock 3/8-16			DESCRIPTION Screw 3/8-16 x 3/4 Cover, Foot Pedal Pulley, Engine Bolt, Hex 7/16-20 x 4 Gr. 5 Washer, Lock Hvy HIcl Spr 7/16 Keeper, Belt Engine F-Proof Guide Belt Mower Drive RH Washer 13/32 x 1-1/4 x 12 Ga. Spacer, Split Washer 25/32 x 1-1/4 x 16 Ga. E-Ring KeySquare Washer 25/32 x 1-5/8 x 16 Ga. Key Woodruff Shift Arm Shaft, Assembly, Cross 18" 1998 Spring, Torsion Washer 17/32 x 3/4 x 16 Gauge Link Transaxle Nut 1/4-28 Console Shift Nut, Washer Head, Self-Thread 1/4 Retainer Spring 1" Ziinc/Cad Washer 9/32 x 3/4 x 10 Ga. Strap Torque L.H. Lt Bolt, RdHd Sq Neck 3/8-16 x 1 Nut Lock Flg. 3/8-16 Bolt, Hex Flghd 5/16-18 Gr. 5 Bushing Bellcrank,Grd Drive Washer 13/32 x 2 x 10 Ga. Washer Srrted 5/16ID x1.125 Bracket Shift Mount Hub Tapered Flange Shift Lt Bolt Rdhd Sqnk 1/4-20 x 3/4 Gr.5 Nut Crownlock 1/4-20 Unc x 1 Gr.5 Washer 5/8 x .281 x 10 Ga Bracket Pivot lever Screw 5/16-18 x 5/8 Bolt Shoulder 5/16-18 x .561 Plate Fastening It Screw Thdrol 3/8-16 x 1/2 Nyliner Snap-In 5/8" ID Washer Nyl 7/8 ID x .105" Hyd Bolt Carr Sh 3/8-16 x 1-1/2 Gr. 5 Nut Hex Flg. Lock
57 58 59	130801 127274X 169691	V-Belt, Drive Keeper, Belt, Transaxle, R.H. Keeper Belt Center Span	ΝΟΤΙ	E: All compone 1 inch = 25	ent dimensions given in U.S. inches .4 mm

TRACTOR - - MODEL NUMBER WZ12542A

STEERING WHEEL



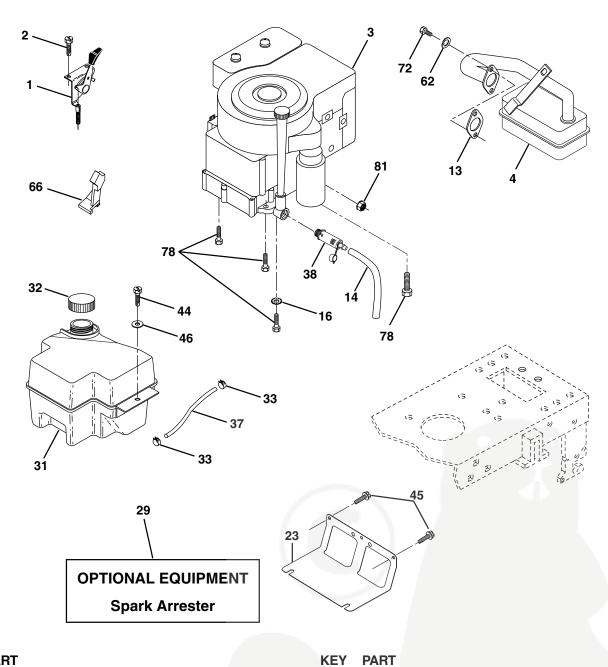
TRACTOR - - MODEL NUMBER WZ12542A

STEERING WHEEL

KEY NO.	part No.	DESCRIPTION
1 2 3 4 5 6 7 8 9 10 11 13 15 17 18 19 22 325 26 27 28 29	140044X428 154427 169840 169839 6266H 121748X 19272016 12000029 3366R 169832 10040600 136518 145212 156546 57079 160395 165857 165857 165851 154406 126847X 136874 19131416 17060612	Wheel, Steering Asm. Axle, Rear Asm., Spindle, Lh Asm., Spindle, Rh Bearing, Thrust, Hardened Washer 25/32 x 1-5/8 x 16 Ga. Washer 27/32 x 1-1/4 x 16 Ga. Ring, Clip Bearing Link, Drag Washer, Lock Bearing, Axle Nut, Hex Flange Lock Asm. Shaft, Steering Washer, Thrust .515 x .750 x .033 Support, Shaft Screw, Hex Wsh Hd Torx Shaft Asm. Pittam Bracket, Steering Bushing, Link, Drag Gear, Sector Washer 13/32 x 7/8 x 16 Ga. Screw 3/8-16 x 3/4
2333337339441243446751542365667898285	76020412 76020412 130465 155099 152927 140045X428 19133812 7810H 100711L 145054X428 121749X 153720 121232X 6855M 73800500 74780520 167902 74780616 160367 154404 72140618 169827 19132012 74950612 169835 133835	Pin, Cotter Rod, Tie Bushing, Steering Screw Insert, Steering Washer 13/32 x 2-3/8 x 12 Ga. Nut Adapter, Steering Blk Washer 25/32 x 1-1/4 x 16 Ga. Extension Shaft Steering LR.LT Cap, Spindle Fitting, Grease Nut Lock Hex w/Ins. 5/16-18 UNC Bolt Fin Hex 5/16-18 UNC x 1-1/4 Kit, Steering Asm, Service Bolt, FinHex 3/8-16 UNC x 1 Gr. 5 Spacer Axle Bearing Arm Pittman Bolt, Rdhd Sq 3/8-16 Unc x 2-1/4 Axle, Brace Washer 13/32 x 1-1/4 x 12 Ga. Bolt Hex Nylon 3/8-16 x 3/4 Bracket Susp. Chassis Front Fastener Christmas Tree

TRACTOR - - MODEL NUMBER WZ12542A

ENGINE

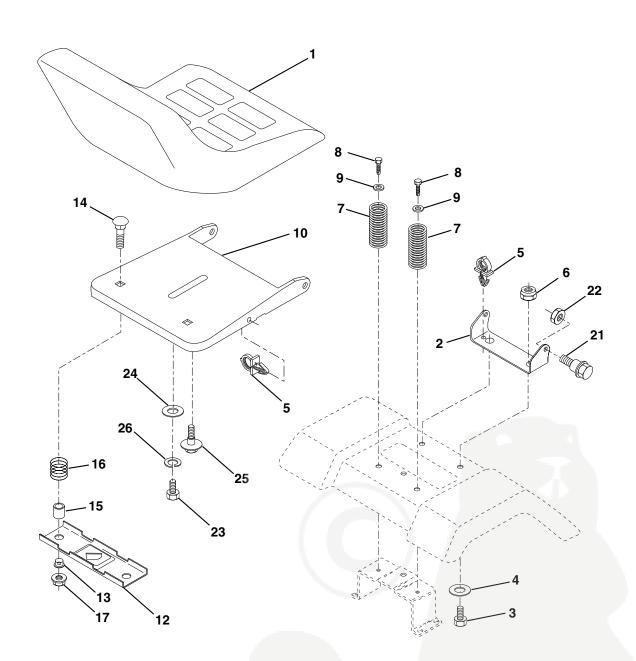


KEY NO.	part No.	DESCRIPTION
1	170865	Control Th/ch
2	17720410	Screw Hex Thd Cut 1/4-20x5/8 T
3		Engine Briggs Model No. 289707
		(Order parts from engine manufacturer)
4	137348	Muffler Exhaust B&S
13	165291	Gasket Eng
14	148456	Tube Drain Oil Easy
16	11050600	Washer Lock Ext Tooth 3/8
23	169837	Shield Brn/Dbr Guard
29	137180	Kit Spark Arrestor (Flat Scrn)
31	109202X	Tank Fuel Front
32	140527	Cap Asm Fuel
33	123487X	Clamp Hose Blk

NO.	NO.	DESCRIPTION
37	137040	Line Fuel
38	148315	Plug Drain Oil Easy
44	17670412	Screw Hex Wsh Thdrol 1/4-20 x 3/4
45	17000612	Screw Hex Wsh Thdr 3/8-16 x 3/4
46	19091416	Washer 9/32 X 7/8 X 16 Ga
62	10040500	Washer 5/16
66	127951	Stop Throttle 3000 RPM
72	71070512	Screw 5/16-18 x 3/4
78	17060620	Screw 3/8-16x1-1/4
81	73510400	Nut Keps Hex 1/4-20 Unc

TRACTOR - - MODEL NUMBER WZ12542A

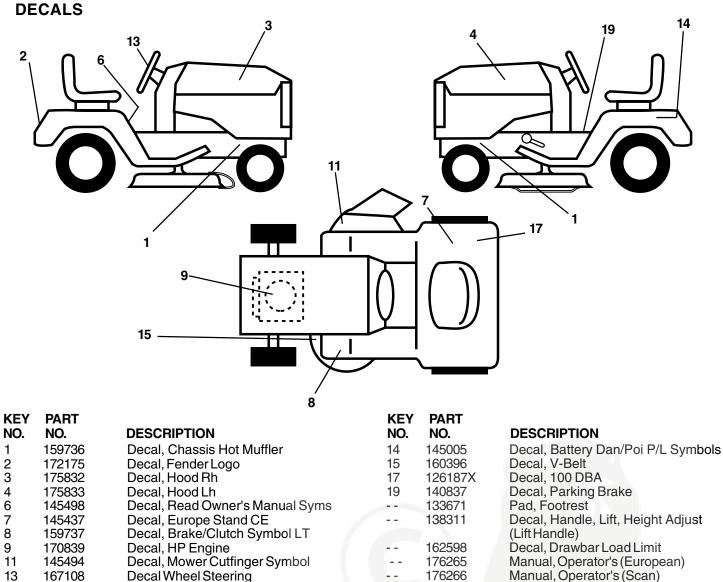
SEAT



KEY NO.	PART NO.	DESCRIPTION	
1	127426X	Seat	
2	140551	Bracket, Pivot, Seat	
3	71110616	Bolt	
4	19131610	Washer 13/32 x 1 x 10 Ga.	
5	145006	Clip, Push-in	
6	73800600	Nut	
7	124181X	Spring, Seat	
8	17000616	Screw 3/8-16 x 1	
9	19131614	Washer 13/32 x 1 x 14 Ga.	
10	174894	Pan, Seat	
12	121246X	Bracket, Mounting, Switch, Seat	
13	121248X	Bushing, Nylon	

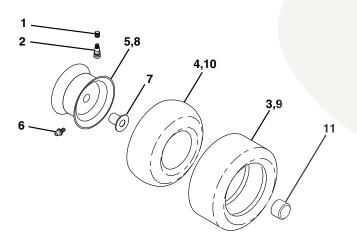
KEY NO.	PART NO.	DESCRIPTION
14	72050412	Bolt, Rdhd 1/4-20 x 1-1/2
15	134300	Spacer, Split
16	121250X	Spring
17	123976X	Nut, Lock, Flange 1/4 Gr. 5
21	171852	Bolt, Shoulder 5/16-18 UNC
22	73800500	Nut
23	71110814	Bolt Hex
24	19171912	Washer 17/32 x 1-3/16 x 12 Ga.
25	127018X	Bolt Shoulder 5/16-18 x .62
26	10040800	Washer Lock Hvy Hclc Spr 1/2
NOTE	All compone	ent dimensions given in U.S. inches

TRACTOR - - MODEL NUMBER WZ12542A



Decal Wheel Steering 167108 13

TIRES AND WHEELS



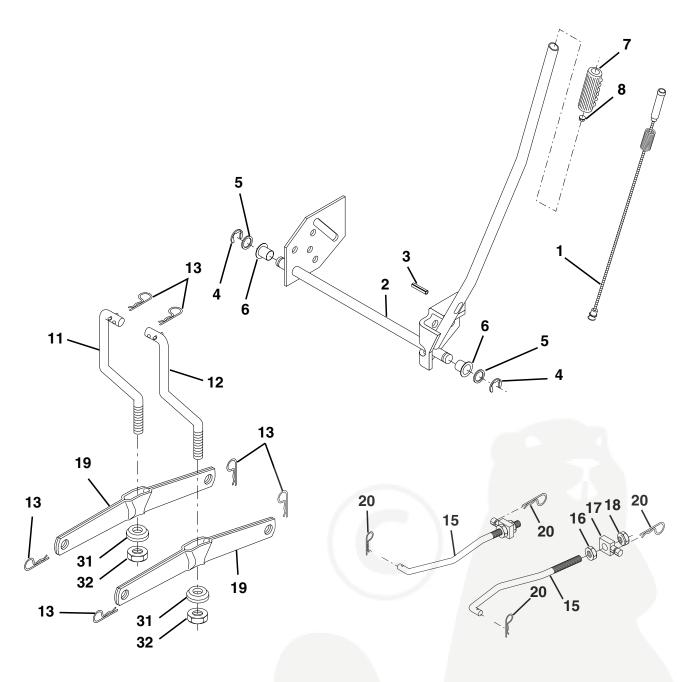
KEY NO.	PART NO.	DESCRIPTION
1	59192	Cap, Valve
2	65139	Stem, Valve
3	106222X	Tire Front
4	59904	Tube, Front (not furnished)
5	106732X427	Rim, Asm. Front
6	278H	Grease Fitting (rear tire only)
7	9040H	Bearing, Flange (front tire only)
8	106108X427	Rim, Asm. Rear
9	106268X	Tire, Rear
10	7152J	Tube, Rear (not furnished)
11	104757X428	Cap, Axle
	144334	Sealant, Tire (10 oz. Tube)
NOTE	: All compone 1 inch = 25.	ent dimensions given in U.S. inches 4 mm

Manual, Repair Parts

176267

TRACTOR - - MODEL NUMBER WZ12542A

MOWER LIFT

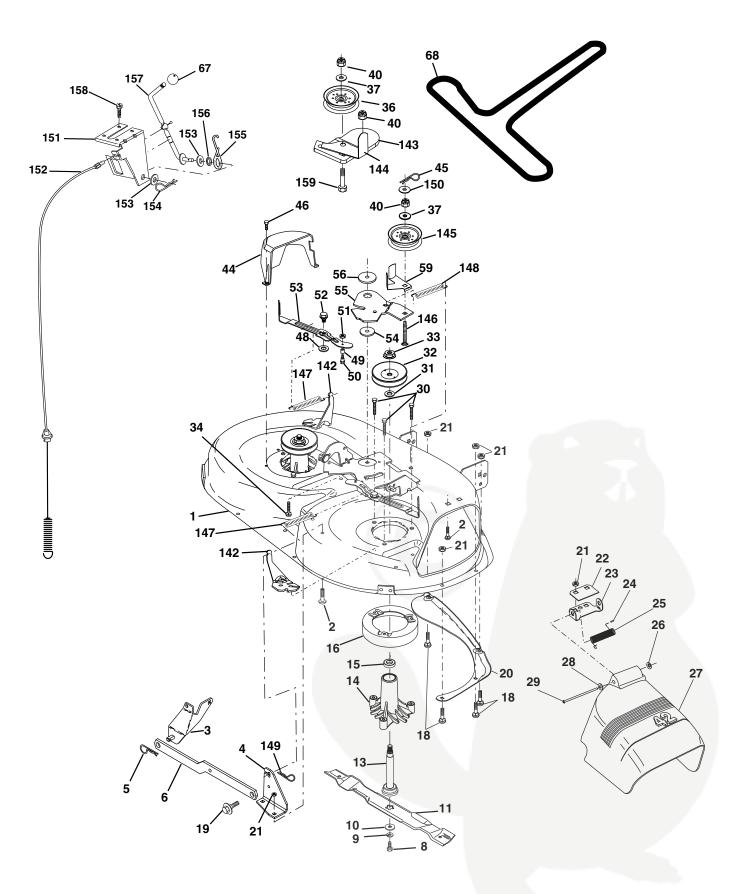


KEY NO.	PART NO.	DESCRIPTION
1	159460	Asm. Inner Wire w/Plunger
2	159471	Asm., Shaft, Lift
3	105767X	Pin, Groove
4	12000002	Ring, E #5133-62
5	19211621	Washer 21/32 x 1 x 21 Ga.
6	120183X	Bearing, Nylon
7	109413X	Grip Handle Bicycle Matte Blk
8	124526X	Button, Plunger
11	139865	Link, Lift, Lh
12	139866	Link, Lift, Rh

KEY NO.	Part No.	DESCRIPTION
13	4939M	Spring, Retainer
15	173288	Link, Front
16	73350800	Nut, Jam, Hex 1/2-13 Unc
17	130171	Trunnion
18	73800800	Nut, Lock w/Wsh 1/2-13 Unc
19	139868	Arm, Suspension, Rear
20	163552	Spring, Retainer
31	169865	Bearing, Pvt Lft
32	73540600	Nut Crownlock 3/8-24
		nt dimonsions given in LLS inch

TRACTOR - - MODEL NUMBER WZ12542A

MOWER DECK



TRACTOR - - MODEL NUMBER WZ12542A

MOWER DECK

KEY NO.	PART NO.	DESCRIPTION	KEY NO.	Part No.	DESCRIPTION
1	165892	Mower Deck Assembly, 42"	48	133944	Washer, Hardened
2	72140506	Bolt	49	174284	Roller Assembly, Cam Follower
3	138017	Bracket Asm Fr. Sway Bar 3/42	50	131340	Bolt, Shoulder #10-24 Grade 5
4	165460	Bracket Asm Deck 42" Sway Bar	51	69180	Locknut
5	4939M	Retainer Spring	52	139888	Bolt, Shoulder 5/16-18 UNC
6	130832	Arm, Suspension, Rear	53	131845	Arm Assembly, Pad, Brake
8	850857	Bolt 3/8-24 x 25 Grade 8 patched	54	133943	Washer, Hardened
9	10030600	Washer, Lock	55	155046	Arm, Idler
10	140296	Washer, Hardened	56	165723	Spacer, Retainer
11	138498	Blade Mower 42" Hi-Lift Std	59	141043	Guard TUV Idler
13	137645	Shaft Assembly, Mandrel, Vented	67	106932X	Knob Round
14	128774	Housing, Mandrel, Vented	68	144959	V-Belt, 42" Mower
15	110485X	Bearing, Ball, Mandrel	142	165890	Arm Spring Brake Mower
16	174493	Stripper, Deck	143	157109	Bracket Arm Idler 42"
18	72140505	Bolt, Carriage 5/16-18 x 5/8	144	158634	Keeper Belt 42" Clutch Cable
19	132827	Bolt, Shoulder	145	165888	Pulley Idler Flat
20	159770	Baffle, Vortex	146	171977	Bolt Carriage Idler
21	73680500	Nut	147	131335	Spring Extension
22	134753	Stiffener Bracket	148	169022	Spring Return Idler
23	131267	Bracket, Deflector Mower 42"	149	165898	Retainer Spring Yellow
24	105304X	Cap, Sleeve 80 x 112 Blk Mower	150	19091216	Washer 9/32 x 3/4 x 16 Ga.
25	123713X	Spring, Torsion, Deflector 2 52	151	169670	Bracket Clutch Cable
26	110452X	Nut, Push Phos & Oil	152	169676	Clutch Cable 42"
27	130968X428	Shield, Deflector 42" Blk	153	169674	Washer Flat 3/8" Type B
28	19111016	Washer 11/32 x 5/8 x 16 Gauge	154	169675	Spring Retainer
29	131491	Rod, Hinge 42" 6 75 W/G	155	169671	Spring Retention LVR CLTCH CAB
30	157722	Screw Thdrol Washer Head	156	169672	Spacer Clutch Cable
31	129963	Washer, Spacer Mower Vented	157	169669	Rod Clutch Cable 3/8"
32	153535	Pulley, Mandrel	158	17720410	Screw Hex Thd Cut 1/4-20 x 5/8
33	137266	Nut, Toplock 9/16	159	72140614	Bolt Rdhd Sqn 3/8-16 UNC x 1-3/4
34	72110614	Bolt		130794	Mandrel Assembly (Includes Key
36	131494	Pulley, Idler, Flat			Numbers 8-10, 13-15, 31 and 33)
37	19131316	Washer 13/32 x 13/16 x 16 Gauge		171639	Mower Deck, Complete
40	73680600	Nut			
44	140088	Guard, Mandrel, LH	NOTE	E: All compor	ent dimensions given in U.S. inches
45	4497H	Retainer		1 inch = 25	
46	137729	Screw, Thdrol 1/4-20 x 5/8 T			

LIMITED WARRANTY

The Manufacturer warrants to the original consumer purchaser that this product as manufactured is free from defects in materials and workmanship. For a period of one (1) year from date of purchase by the original consumer purchaser, we will repair or replace, at our option, without charge for parts or labor incurred in replacing parts, any part which we find to be defective due to materials or workmanship. This Warranty is subject to the following limitations and exclusions.

- 1. This warranty does not apply to the engine. Please contact your nearest dealer where they will send the machine to the engine manufacturer.
- 2. Transportation charges for the movement of any power equipment unit or attachment are the responsibility of the purchaser. Transportation charges for any parts submitted for replacement under this warranty must be paid by the purchaser unless such return is requested by your dealer.
- 3. Battery Warranty: On products equipped with a Battery, we will replace, without charge to you, any battery which we find to be defective in manufacture, during the first ninety (90) days of ownership. After ninety (90) days, we will exchange the Battery, charging you 1/12 of the price of a new Battery for each full month from the date of the original sale. Battery must be maintained in accordance with the instructions furnished.
- 4. The Warranty period for any products used for rental or commercial purposes is limited to 90 days from the date of original purchase.
- 5. This Warranty applies only to products which have been properly assembled, adjusted, operated, and maintained in accordance with the instructions furnished. This Warranty does not apply to any product which has been subjected to alteration, misuse, abuse, improper assembly or installation, delivery damage, or to normal wear of the product.
- 6. Exclusions: Excluded from this Warranty are belts, blades, blade adapters, normal wear, normal adjustments, standard hardware and normal maintenance.
- 7. In case of any problem within the boundaries of this warranty, contact the nearest department store, indicate the model number, serial number and the date of purchase of your machine. This warranty does not apply to accidental damages. All implicit warranties are limited to the same time frames. Or contact:

E.M. Services 54 Rue Lambrechts 92400 Courbevoie France Telephone: (1) 46678078 Fax: (1) 46678095

THIS WARRANTY DOES NOT APPLY TO INCIDENTAL OR CONSEQUENTIAL DAMAGES. ANY IMPLIED WARRANTIES ARE LIMITED TO THE SAME TIME PERIODS STATED HEREIN.



Issued January 1980 Revised January 1991

SERVICE POLICY WARRANTY



FOR

NEW PEERLESS GEAR POWER TRAIN COMPONENTS

A. Products Warranted

Peerless Gear and Machine Division of Tecumseh Products Company ("Tecumseh"), subject to the limitations contained below, will, at its option, repair or replace, without charge for parts or labor only, any part of a new Power Train Component (which as used herein means and includes the transaxle, gear box, transmission, differential and right angle drives, and any part of the Power Train Component), EXCEPT any new Power Train Component incorporated in equipment used for commercial or rental purposes, which is found upon examination by any Tecumseh Authorized Service Outlet or by Tecumseh's factory in Grafton, Wisconsin, to be DEFECTIVE IN MATERIAL AND/OR WORKMANSHIP if received by Tecumseh or a Tecumseh Authorized Service Outlet for such examination within TWO YEARS from the date of sale to the original consumer purchaser of Peerless Series 820, 900, 910, 915, 920, 930 transaxles and Series 1100 angle drive and ONE YEAR for all other Peerless products. New Power Train Components incorporated in equipment used for commercial purposes are warranted in the same manner and to the same extent EXCEPT such Power Train Components are warranted for NINETY (90) DAYS ONLY, and must be received by Tecumseh or by a Tecumseh Authorized Service Outlet for such examination within 90 days from the date of sale to the original purchaser. New Power Train Components Incorporated in equipment used for rental purposes are warranted in the same extent EXCEPT such Power Train Components Incorporated in equipment used for rental purposes are warranted in the same manner and to the same extent EXCEPT such Power Train Components Incorporated in equipment used for rental purposes are warranted in the same manner and to the same extent EXCEPT such Power Train Components Incorporated in equipment used for rental purposes are warranted in the same manner and to the same extent EXCEPT such Power Train Components Incorporated in equipment used for rental purposes are warranted in the same manner and to the same extent EXCEPT such Power Train C

B. Products And Items Not Warranted

- 1. Alterations or Modifications of Power Train Components.
- 2. Accidents, Normal Maintenance, Failure to follow the Original Equipment Manufacturer's Manual.

This warranty covers only parts of new Power Train Components which are found upon examination to be defective in material or workmanship as delivered to the original purchaser. This warranty does not cover defects caused by depreciation or damage caused by normal wear, accidents, improper maintenance, improper use or abuse of the product, failure to follow the instructions contained in an Instruction Manual for the operation of the Power Train Component and parts. The cost of normal maintenance and replacement of service items which are not defective shall be paid for by the original purchaser.

C. Securing Warranty Service

Warranty service can be arranged for by contacting either a Tecumseh Authorized Service Outlet (any Tecumseh Registered Service Dealer, Tecumseh Authorized Service Distributor, or Tecumseh Central Warehouse Distributor) or by contacting Tecumseh, c/o Service Manager, Engine and Transmission Group Service Division, 900 North Street, Grafton, Wisconsin 53024. Warranty service can only be performed by a Tecumseh Authorized Service Outlet or by Tecumseh at its factory in Grafton, Wisconsin. At the time of requesting warranty service, evidence must be presented of the date of sale to the original purchaser. The purchaser shall pay any charges for making service calls and/or for transporting the product to and from the place where the inspection and/or warranty work is performed. The purchaser shall be responsible for any damage or loss incurred in connection with the transportation of Power Train Components and/or part(s) of the Power Train Components submitted for inspection and/or warranty work.

D. Limitation of Damages and Implied Warranties

The foregoing EXPRESSED WARRANTY IS IN LIEU OF ALL OTHER EXPRESS WARRANTIES. Neither Tecumseh nor any of its affiliates makes any warranties, representations or promises, written or oral, as to the quality of the Power Train Component or any of its parts, other than as set forth herein.

ANY IMPLIED WARRANTY OF MERCHANTABILITY OR FITNESS FOR A PARTICULAR PURPOSE, TO THE EXTENT THAT EITHER MAY APPLY TO ANY PART(S) OF POWER TRAIN COMPONENTS, SHALL BE LIMITED IN DURATION TO THE PERIODS OF THE EXPRESSED WARRANTIES DEFINED IN PARAGRAPH A HEREOF. IN NO EVENT WILL TECUMSEH BE LIABLE FOR ANY INCIDENTAL, CONSEQUENTIAL OR SPECIAL DAMAGES AND/OR EXPENSES. Some states do not allow limitations on how long an implied warranty lasts or the exclusion or limitation of incidental or consequential damages, so the above limitation(s) or exclusion(s) may not apply to you. This warranty gives you specific legal rights and you may also have other legal rights which vary from state to state.

E. No Dealer Warranty

Tecumseh neither assumes nor authorizes any other person, natural or corporate, to assume for Tecumseh any other obligations or liabilities in connection with or with respect to any part(s) of a Power Train Component. The seller or dealer of part(s) of a Power Train Component has no authority, whatsoever, to make any representations or promises on behalf of Tecumseh or to modify the terms or limitations of Tecumseh's warranty in any way.

